# EOQ MODEL WITH SHELF-REFILL TRIPS IN A RETAIL STORE WITH CONSIDERATION OF PRODUCT PACK QUANTITY AND SHELF SPACE ALLOCATION

# Vatcharapol Sukhotu\*

School of Logistics and Supply Chain, Naresuan University

# ABSRACT

The replenishment process is a core process in retail operations; and a major part occurs in stores. The in-store shelf-filling operations require a great deal of manpower and more is required when the order quantity exceeds the shelf space quantity. This paper extends the EOQ inventory models developed earlier, so as to include consideration of the shelf-refill operations. We additionally incorporate the pack quantity as part of the factors in the inventory decisions, and include the possibility of multiple shelf-refill trips. The incorporation of the pack quantity will help make the model more realistic because, in practice, the order quantity to a largeformat retail store is in multiple packs. Analysis is performed and observations are made on how different order quantities with different pack and shelf space quantities have an effect on the replenishment cost. The results of this study lead to future research opportunities to develop an algorithm and a supplier-retailer collaboration model that will help managers, both in retailers and suppliers, to make better decisions about the order quantity, and pack and shelf space quantities.

*Keywords- Retail replenishment, EOQ, Inventory control, Shelf space allocation, Retail store handling, Retail packaging, Supply chain coordination* 

#### บทคัดย่อ

กระบวนการการเติมเต็มสินค้าเป็นกระบวนการหลักกระบวนการหนึ่งในการปฏิบัติการของธุรกิจค้าปลึก และส่วน ใหญ่ในกระบวนการเกิดขึ้นที่ร้านสาขา การปฏิบัติการนำสินค้าเติมเต็มในชั้นวางค้องอาศัยกำลังคนมากและยิ่งมากขึ้น เมื่อปริมาณการสั่งสินค้าเข้าร้านของสินค้าหนึ่ง ๆ เกินกว่าพื้นที่ที่ชั้นวางจะรับได้ บทความนี้วิจัยต่อยอดจากงานที่ได้ สร้างแบบจำลองมาก่อนหน้านี้โดยได้รวมเอาปริมาณสินค้าที่บรรจุในกล่องสินค้าเป็นส่วนหนึ่งของปัจจัยเพื่อการ ดัดสินใจในการสั่งสินค้า และพิจารณาความเป็นไปได้ของการนำสินค้ากลับมาเติมที่ชั้นวางที่อาจจะเกิดขึ้นได้หลาย รอบ การนำเอาปริมาณสินค้าที่บรรจุในกล่องสินค้าเป็นส่วนหนึ่งของปัจจัย ช่วยให้แบบจำลองใกล้เคียงกับความเป็น จริงมากขึ้น เพราะในการปฏิบัติจริงการสั่งสินค้าจะต้องสั่ง เป็นจำนวนกล่อง งานวิจัยนี้มีการวิเคราะห์ทางตัวเลขและ สรุปข้อสังเกตจากการวิเคราะห์ว่าปริมาณการสั่งสินค้าส่งผลอย่างไรต่อต้นทุน โดยพิจารณาปริมาณสินค้าบรรจุกล่อง และขนาดของชั้นวาง ผลของงานวิจัยนี้ได้ชี้ไปงานวิจัยในอนากตเพื่อการพัฒนาขั้นตอนวิธีในการหาปริมาณการสั่ง สินค้าที่ดีที่สุด และแบบจำลองการร่วมมือกันระหว่างผู้ก้าปลีกและผู้ผลิตสินค้า เพื่อให้มีการตัดสินใจร่วมกันใน ประเด็นด้านการกำหนดปริมาณสินค้าต่อกล่องและปริมาณสินค้าที่ชั้นวางจะรองรับได้

<sup>\*</sup>He is Assistant Professor at the School of Logistics and Supply Chain, Naresuan University. Email: vsukhotu@aggienetwork.com

# **INTRODUCTION**

The retail replenishment process starts from the ordering of products by either a supplier or the distribution center of the retailer. Then, the products are shipped to the store and placed on the shelf. In the case of a large modern-trade retail format like a super-center or a hypermarket, there are thousands of customers each day who pick products from shelves in these stores. The number of products on shelves is in tens of thousands. Tens of thousands of units of the products flow out each day by means of purchases by customers. Once units are picked from the shelves, they have to be re-filled from the backroom of the stores. The shelf-filling operations require a great deal of manpower because each trip distance can be as long as 100 meters in walking distance for a store with a sales floor that typically exceeds the size of 10,000 square meters.

The replenishment process is a core process in the retail operations, and greatly contributes to the retailer's competitiveness in terms of the cost and the product availabilities on shelves. Contrary to what many believes, an empirical study by Saghir and Johnson (2001) finds that 75 per cent of the handling time in the replenishment process occurs in the store. Such time is due to inefficiencies in the backroom operations, including misplaced inventories, insufficient labor, and poor in-store process design (Raman et al., 2001; Gruen & Corsten, 2007; McKinnon *et al.*, 2007; Waller *et al.*, 2008, 2010). Hence, it is important that we include the instore replenishment process of the retail replenishment decisions. However, little attention has been paid to account for in-store handling cost (Zelst *et al.*, 2009), which is a major part of the instore replenishment-related costs.

Inventory decisions are an important part of the retail replenishment decisions. For a retailer to manage its replenishment operations with cost effectiveness, the in-store replenishment costs must be part of the considerations for making inventory decisions. These decisions include how much and when the retailer needs to place an order. There has been very limited research that consider the in-store replenishment costs in inventory decision models. A major stream of research studies for developing the retail in-store decisions involves mathematical programming models that optimize shelf space allocation, product location, and inventory decisions, with many considering inventory not as a decision but a factor that the demand is dependent upon. These studies include Mandel and Phaunidar (1989), Datta and Pal (1990), Urban (1992), Pal et al. (1993), Gerchak and Wang (1994), Urban (1995), Giri et al. (1996), Urban (1998), Khmelnitsky and Gerchak (2001), Gerchak and Wang (1994) and Wang and Gerchak (2001), and the model developed by Hariga et al. (2007). Another stream of studies involves the application of the Economic Order Ouantity (EOQ) model to investigate the effects of some in-store replenishment factors such as allocated shelf space as the limit of the inventory storage and the display quantity that the demand is dependent upon. These studies include, for example Giri et al. (1996) and Dye and Ouyang (2005), Tsao (2008) and Cachon (2001). However, none of these studies directly incorporates the in-store handling, which is costly and complex, as discussed by Moran et al. (2003) and Agrawal (2012), into an inventory decision model. It is only recently that the in-store handling is directly included as

part of a replenishment decision model. Eroglu *et al.* (2013) and Atan and Erkip (2015) consider the backroom effect into an inventory model that determines the optimal reorder point. Sukhotu (2011) discusses the incorporation of the shelf-refill trip into an Economic Order Quantity (EOQ) inventory model and develops the cost equation that includes the shelf-refill trip cost. Chiralaksanakul and Sukhotu (2015) develop an EOQ inventory model to investigate the operational cost impact of the order quantity, considering the shelf-refill trip when the order quantity exceeds the shelf space quantity.

This paper extends the EOQ inventory models developed by Sukhotu (2011) and Chiralaksanakul and Sukhotu (2015). We additionally incorporate the pack quantity as part of the factors in the inventory decisions, and relax the assumption of the model in Sukhotu (2011) to include the possible multiple shelf-refill trips. The incorporation of the pack quantity will help make the model more realistic because, in practice, the order quantity to a large-format retail stores is in multiple packs. We will propose an EOQ cost model and investigate how different order quantities will have an effect on the replenishment cost.

### THE IN-STORE SHELF REFILL PROCESS

Consider a retail store such as a supermarket, a super center, or a hypermarket. When products arrive to the store's backroom, they then are taken to the sales floor for filling the depleted shelves as needed. If there are some units left then they are brought back to be stored in the backroom. The in-store replenishment process is illustrated in Figure 1.

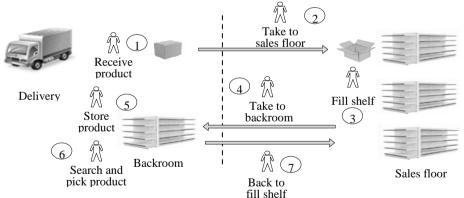


Figure 1: The In-store Replenishment Process When a Second Trip is Needed

- 1. Receive the product from the delivery.
- 2. Take the product to the sales floor.
- 3. Break the carton and fill the shelf.
- 4. If there are some units left, the product is taken to the backroom.
- 5. Store the product in the backroom.
- 6. When the shelf is depleted, the product is picked from the storage.
- 7. The product is taken to the sales floor for re-filling the shelf.

### MODEL DEVELOPMENT FOR IN-STORE REPLENISHMENT

We base our development by extending the EOQ models developed by Sukhotu (2011) and Chiralaksanakul and Sukhotu (2015). Specifically, we make the model more realistic in practice by adding to the model in Chiralaksanakul and Sukhotu (2015) the consideration of the pack quantity and the handling cost associated with the number of packs that have to be handled in the retail replenishment process. The total cost function with explicit consideration of shelf-refill trips and the pack quantity can be

$$F(q,m) = k_1 \frac{D}{qm} + h \frac{qm}{2} + \beta(qm,s) k_2 \frac{D}{qm} + \left(\left\lceil \frac{qm}{s} \right\rceil - 1\right) c_s \frac{D}{qm} + c_d \frac{D}{m}$$
(1)

where

$k_1$	is fixed ordering cost;
$k_2$	is the cost for taking products to the backroom in the first
	delivery;
h	is the holding cost per unit per year;
Cs	is the cost of a shelf-refill trip;
$c_{\rm d}$	is the handling cost associated with number of packs of the
	product that have to be handled;
D	is the deterministic annual demand rate;
m	is the pack quantity;
S	is the shelf space allocated to the product; and
$\beta$ (qm, s)	is an indicator function that is equal to one if $qm > s$ and zero
	otherwise.

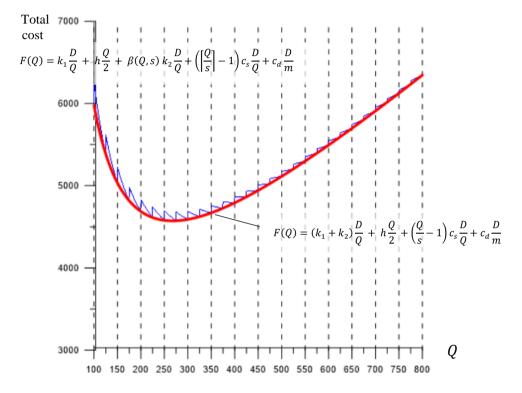
The first two terms are similar to the classical EOQ model with the order quantity of qm: the fixed ordering cost and holding cost per year. The third term is the cost of the trips to the backroom in case the ordering quantity is greater than the shelf space. The fourth term is the cost of the subsequent refill trips from the backroom in case the ordering quantity is greater than the shelf space. The last term is the cost of handling associated with number of packs in the replenishment process.

# NUMERICAL ANLYSIS OF THE MODEL

We start the numerical analysis by first analyzing the shape of the cost function when we relax the discontinuous parts of the total cost function. If we let Q = qm, q = 1, 2, 3,..., then the relaxed total cost function is given below.

$$F(Q) = (k_1 + k_2)\frac{D}{Q} + h\frac{Q}{2} + \left(\frac{Q}{s} - 1\right)c_s\frac{D}{Q} + c_d\frac{D}{m}$$
(2)

Figure 2 illustrates the relaxed total cost function (2) and the cost function (1). Note that the graphical plot is with the relaxation that Q is continuous rather than discrete so we can graphically analyse the function effectively.



#### **Figure 2: Illustration of the Cost Functions (1) and (2)**

Parameters values:  $k_1 = 50$ ,  $k_2 = 3$ ,  $c_s = 4$ , h = 10, s = 25, m = 20,  $c_D = 2$ , D = 7,300.

## **Observation** 1:

The relaxed cost function (2) provides a lower bound of the total cost function (1) and there is a minimum point that can be determined where the slope of the function is equal to 0. In addition, the total cost function (1) has a step with the maximum cost difference from the relaxed cost function (2) of  $c_s D/Q$  occurring at Q = ns, n = 1, 2, ... If the minimum order quantity is Q=m, the then the maximum cost difference is at most  $c_s D/m$ .

Then, we further investigate the cost function by fixing and varying the two key parameters: the shelf space s and the pack quantity m to understand the relationship among the parameters and the total cost with respect to the decision variable Q.

#### 1. Fixed shelf space, varying pack quantity

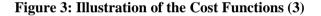
In this part of the analysis, we fix the shelf space of the product and analyze the total cost function with varying pack quantities. If we let Q = qm, q = 1,2,3,..., then equation (2) can be written as

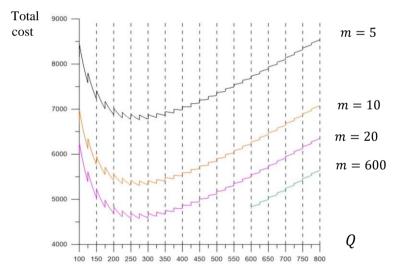
$$F(Q) = k_1 \frac{D}{Q} + h \frac{Q}{2} + \beta(Q, s) k_2 \frac{D}{Q} + \left( \left[ \frac{Q}{s} \right] - 1 \right) c_s \frac{D}{Q} + c_d \frac{D}{m}$$
(3)

Figure 3 illustrates a graphical result of the total cost function (3) with different values of m. The plot is with the relaxation that Q is continuous.

#### **Observation 2:**

F(Q) is decreasing with respect to m; that is, larger pack quantity yields a lower cost function. However, it is not necessary that a larger m yields a lower cost at the optimality. This is because m is the minimum order quantity, and hence F(Q,m) is realizable only when  $Q \ge m$ . For example, in Figure 3, the minimum cost, when m = 600, occurs at Q = 600 and is higher than the minimum cost when m = 20.

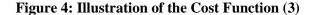


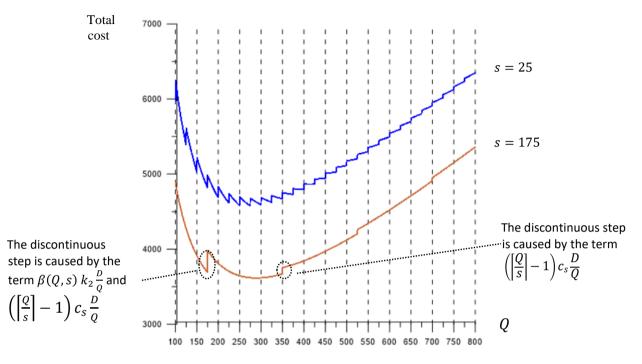


Parameters values:  $k_1 = 50, k_2 = 3, c_s = 4, h = 10, s = 25, c_D = 2, D = 7,300.$ 

#### 2. Fixed pack quantity, varying shelf space

In this part of the analysis, we fix the shelf space of the product and analyze the total cost function with varying pack quantities. Figure 4 illustrates the graphical result of the total cost function (3) with different values of s. The plot is with the relaxation that Q is continuous.





Parameters values:  $k_1 = 50, k_2 = 3, c_s = 4, h = 10, m = 20, c_D = 2, D = 7,300.$ 

### **Observation 3:**

F(Q) is decreasing with respect to *s* when s < Q. That is, a larger shelf space yields lower a cost because it results in fewer trips for shelf filling. Also note that when s > Q, a larger shelf space does not result in a lower cost.

### **Observation 4:**

Discontinuous steps occur when Q = ns, n = 1, 2, ... with each step size being  $(k_2 + c_s) D/Q$ , when n = 1; and  $c_s D/Q$ , otherwise. In addition, the step size diminishes as Q gets larger.

### **CONCLUSION AND FUTURE RESEARCH**

This paper extends the EOQ model with the consideration of in-store handling cost in the part of the shelf-refill trip when not all the order quantity exceeds the shelf space quantity. The model that consider the shelf-refill trip was first introduced by Sukhotu (2011); and Chiralaksanakul and Sukhotu (2015) propose an algorithm to optimally solve the problem. The extension of the model in this paper is the incorporation of the pack quantity with possible multiple refill trips. We propose the total cost function and analyze the cost function with observations made. These observations include the convexity of the continuous relaxed cost function. The relaxed cost function provides the lower bound to the total cost function with the maximum difference identified. In addition, the result also suggests that the larger shelf space does not help reduce the cost when the order quantity is lower than the shelf space. Furthermore, a larger pack quantity results in a lower cost function but not necessarily provides a lower optimal cost because minimum point may not be realizable if the minimum order quantity is at least one pack.

The analysis results and the observations from this study can lead to a future study for developing an algorithm to optimally solve for the order quantity, which is a discrete quantity in multiple of packs that minimizes the total cost. In addition, a future study may include analyzing how the coordination between suppliers and retailers to determine the right pack quantity and allocated shelf space can help reduce the total replenishment cost.

## REFERENCES

- Agrawal, R. (2012). Impact of pack quantity decision on retail replenishment handling cost. Master's Thesis, Asian Institute of Technology, Pathumthani, Thailand.
- Atan, Z., Erkip, N. (2015). Note on "the backroom effect in retail operations. *Production and Operations Management*, 24(11), 1-2.
- Datta, T. K., & Pal, A. K. (1990). A note on an inventory model with inventory level demand rate. *Journal of the Operational Research Society*, *41*(10), 971-975.
- Eroglu, C., Brent, D., & Matthew, A. (2013). The backroom effect in retail operations. *Production and Operations Management*, 22(4), 915-923.
- Gerchak, Y., & Wang, Y. (1994). Periodic-review inventory models with inventorylevel demand rate. *Naval Research Logistics*, *41*(1), 99-116.
- Giri, B. C., Pal, S., Goswami, A., & Chaudhuri, K. S. (1996). An inventory model for deteriorating items with stock-dependent demand rate. *European Journal of Operational Research*, 95, 604-610.
- Gruen, T. W., & Corsten, D. (2007). A Comprehensive Guide to Retail Out-of-Stock Reduction in the Fast Moving Consumer Goods Industry. Grocery Manufacturers Association (GMA), Food Marketing Institute (FMI), National Association of Chain Drug Stores (NACDS), The Procter & Gamble Company (P&G), the University of Colorado at Colorado Springs, Washington, DC.
- Hariga, M. A., Al-Ahmari, A., & Mohamed, A. R. A. (2007). A joint optimisation model for inventory replenishment, product assortment, shelf space and display area allocation decision, *European Journal of Operational Research*, 181, 239-251.
- Khmelnitsky, E., & Gerchak, Y. (2001). Optimal control approach to production systems with inventory-level-dependent demand. *IEEE Transactions on Automatic Control*, 47(3), 289-292.
- McKinnon, A. C., Mendes, D., & Nababteh, M. (2007). In-store logistics: An analysis of on shelf availability and stock out responses for three product groups. *International Journal of Logistics: Research and Applications*, 10(3), 251-268.

- Mandel, B. N., & Phaunjdar, S. (1989). An inventory model for deteriorating items and stock dependent consumption rate. *Journal of the Operational Research Society*, 40, 483-488.
- Pal, S., Goswami, A., & Chaudhuri, K. S. (1993). A deterministic inventory model for deteriorating items with stock-dependent demand rate. *International Journal of Production Economics*, 32, 291-299.
- Raman, A., DeHoratius, N., & Ton, Z. (2001). Execution: The missing link in retail operations. *California Management Review*, 43, 136-152.
- Saghir, M., & Jonson, G. (2001). Packaging handling evaluation methods in the grocery retail industry. *Packaging technology and science*, 14(1), 21-29.
- Sukhotu, V. (2011). Retail single trip in-store replenishment. *Journal of Supply Chain Management: Research & Practice*, 5, 4-11.
- Urban, T. L. (1992). An inventory model with an inventory-level-dependent demand rate and relaxed terminal conditions. *Journal of the Operational Research Society*, *43*, 721-724.
- Urban, T. L. (1995). Inventory models with the demand rate dependent on stock and shortage levels. *International Journal of Production Economics*, 40, 21-28.
- Urban, T. L. (1998). An inventory theoretic approach to product assortment and shelf space allocation. *Journal of Retailing*, 74, 15-35.
- Waller, M., Tangeri, A., & Williams, B. (2008). Case pack quantity's effect on retail market share. *International Journal of Physical Distribution Logistics Management*, 38(6), 436-451.
- Waller, M., Williams, B., Tangeri, A., & Burton, S. (2010). Marketing at the retail shelf: Exploring moderating effects of logistics on SKU market share. *Journal of Academy of Marketing Science*, 38(1), 105-117.
- Wang, Y., & Gerchak, Y. (2001). Supply chain coordination when demand is shelfspace dependent. *Manufacturing and Service Operations Management*, 3(1), 82-87.
- Zelst, S. V., Donselaar, K. V., Woensel, T. V., Broekmeulen, R., & Fransoo, J. (2009). Logistics drivers for shelf stacking in grocery retial stores: potential for efficiency improvement. *International Journal of Production Economics*, 212, 620-632.